

# Maryland's Interagency Council on Homelessness

**Department of Human Resources** 

September 15, 2016



#### <u>Agenda</u>

- I. Welcome Opening, Introductions, Approval of Minutes
- II. 2016 Accomplishments of the ICH and Upcoming Items
- **III. Update from the Joint Legislative Committee on Ending Homelessness**
- IV. Discussion of the Homeless Services Framework
- V. Other Highlights
- **VI. Administrative Items**
- **VII.Audience Questions or announcements**

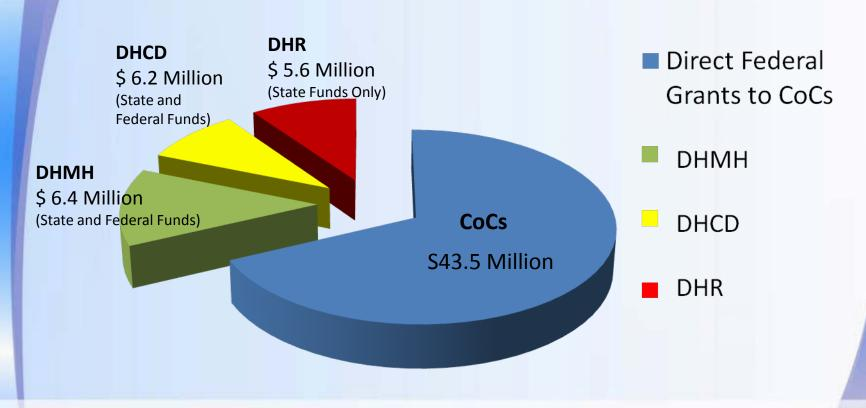


#### Goal 1 - Housing

- Summary of homeless services funding sources.
- Adoption of a Housing First definition.
- Tally total housing units created/rehabbed for the disabled and homeless statewide, publish information in Annual Report.



### Funding Broken down by Maryland Agencies and Continuums of Care (CoCs)





#### Goal 2 - Emergency Needs

- Assessment of regional inclement weather planning practices and identify areas for improvement between providers and emergency management leads.
- Assess low-barrier shelter availability statewide.
- Developed a system to track deaths of the homeless statewide and publish information in Annual Report.
- Assess number of Rapid Re-Housing units statewide and determine ways to expand.



#### Goal 4 - Homeless Veterans

- Created a Homeless Veteran Resource Guide
- Surveyed Continuum of Care (CoC) leads about service and housing gaps, summarized data to publish in Annual Report.
- Created plan to designate employment specialists in all Job Centers for homeless Veterans to receive specialized job supports.



#### Goal 5 - Homeless Youth and Young Adults

- Completed Youth REACH count in 8 jurisdictions (6 CoCs)
- Will expand count to 4 additional jurisdictions.
- Surveyed CoC leads about service and housing gaps for this population.



#### Highlights of the 2016 Annual Report on Homelessness

- -Annualized data compared to PIT data
  - -- Annualized data shows an increase of 6% since last year.
- Updated framework with accomplishments and new objectives.
- Summaries of Federal Funding cuts.
- Statewide encampment estimates.
- Inclement weather planning and homeless death information.
- Number of new units built or subsidized to house the homeless.
- Outcomes of the Youth REACH count.
- Info-graphics summarizing data.



#### **Annualized Homeless Numbers**



<u>Note:</u> Sheltered and Unsheltered counts are higher counts and only done on odd years (2013, 2015).



#### Highlights of the 2016 Annual Report on Homelessness

- -Annualized data compared to PIT data
  - -- Annualized data shows an increase of 6% since last year.
- Updated framework with accomplishments and new objectives.
- Summaries of Federal Funding cuts.
- Statewide encampment estimates.
- Inclement weather planning and homeless death information.
- Number of new units built or subsidized to house the homeless.
- Outcomes of the Youth REACH count.
- Info-graphics summarizing data.



# Presentation from the Joint Legislative Committee on Ending Homelessness

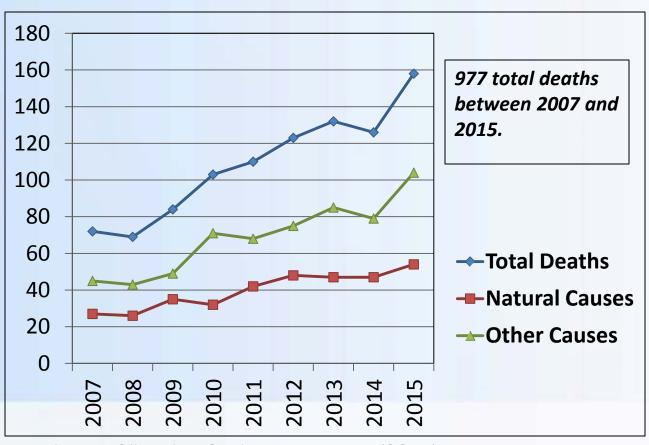
Tonya Zimmerman
Senior Policy Analyst,
Dept. of Legislative Services



### Discussion of the Homeless Services Framework



#### **Homeless Death on the Rise Since 2007**



Data from the Office of the Chief Medical Examiner (OCME) Database



#### Cause of Homeless Deaths (2014 & 2015)



Data from the Office of the Chief Medical Examiner (OCME) Database

- Drugs or Alcohol (55%)
- Accident or Other Injury (13%)
- **■** Hypothermia (cold) Related (11%)
- **■** Homicide (10%)
- **■** Suicide (6%)
- Unknown (4%)
- Hyperthermia (hot) Related (1%)



### Interested Continuum of Care Representatives

Christine Kay – Carroll Co.
Carrie DiSimone – Garrett Co.
Diana Fulchiron – Washington Co.



## Questions or Announcements from the Audience



### How Funding Flows from the Agencies to the Local Jurisdictions in Maryland

Dept. of Human Resources (DHR) State Funds for Programs

24 Local Administering Agencies (LAA's)

Funds go to the Local Service Providers

Dept. of Housing and Community Development (DHCD) Federal and State funds for Capital and Programs

> Local Government Entities

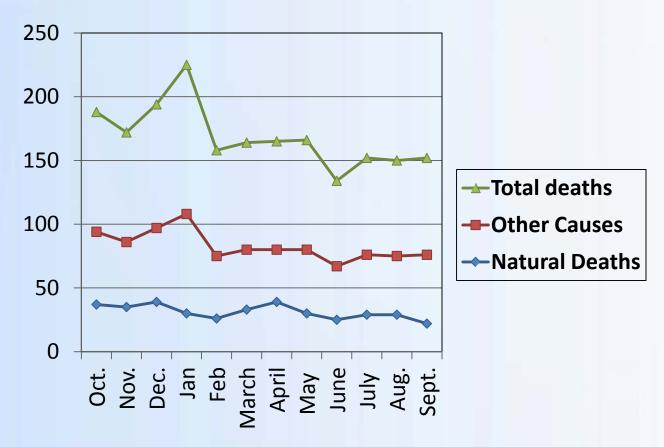
Funds go to Local Developers and Service Providers Dept. of Health and Mental Hygiene (DHMH)

Federal and State funds for Rental Subsidy and Programs

19 Core Service Agencies

Funds go to the local landlords and Service Providers





Data from the Office of the Chief Medical Examiner (OCME) Database