# Youth REACH MD

Reach out, Engage, Assist, & Count to end Homelessness



YOU COUNTOOS



### What is Youth REACH MD?

Maryland's multi-jurisdictional, comprehensive survey and census of unaccompanied youth and young adults who are experiencing homelessness

- To learn how many youth are experiencing homelessness
- To better understand who they are and their experiences
- To learn how to engage with and help youth experiencing homelessness



# YOU COUNTODO



## Defining Unaccompanied Homeless Youth

- 24 years of age or younger
- Not in the physical custody or care of a parent/legal guardian
- Lacks a fixed, regular, or adequate nighttime residence





# YOU COUNTODO



#### The Phases of Youth REACH MD

#### Phase I:

Design
Aug '14 – Jan '15

#### Phase II:

Pilot Implementation Feb '15 – Oct '15

#### Phase III:

Analysis & Evaluation
Oct '15 – Jan '16

#### :

Pilot Replication & Expansion Jan '16 – Apr '17

Phase IV:

#### Phase V:

Evaluation &
Systemic
Recommendation
Apr '17 – Sep '17

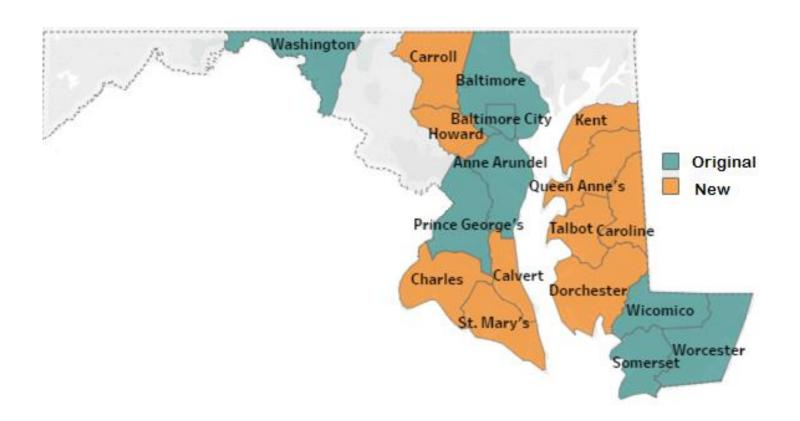
#### Phase VI:

Refinement & Capacity Building Sep '17 – Aug '18





## Participating Continuums of Care (CoCs)







# **2017 Survey Count**

		Under 25,					
		Under 25 +	Unaccompanied				
		Unstably	& Unstably	HUD			
	Surveys	Housed or	<b>Housed or</b>	<b>Definition of</b>			
	Administered	Homeless	Homeless	Homeless			
Anne Arundel County	258	131	96	33			
Baltimore City	779	663	505	282			
Baltimore County	327	113	71	39			
Carroll County	26	18	16	8			
Howard County	124	27	9	6			
Lower Shore	31	18	9	12			
Mid-Shore	18	14	12	7			
Prince George's County	107	63	39	7			
Southern Maryland	116	57	35	18			
Washington County	30	20	12	4			
Other/Unknown	14	6	2	1			
Total	1830	1130	806	417			



# YOU COUNTDOO (



## Comparing with 2015

	Surveys Administered			Unaccompanied Homeless Youth		UHY Meeting HUD Definition	
	2015	2017	2015	2017	2015	2017	
Anne Arundel County	67	258	46	96	4	33	
Baltimore City	653	779	540	505	166	282	
<b>Baltimore County</b>	145	327	54	71	17	39	
Lower Shore	35	31	30	9	7	12	
Prince George's County	273	107	122	39	28	7	
Washington County	50	30	42	12	6	4	
Total	1223	1532	834	732	228	377	



# YOU COUNT DOG



# **A Few Key Statistics**

**87%** were 18-24

68% identified as Black/African American

**54%** identified as Male

**21%** identified as LGBTQ





26% were a parent of a child47% of these parents had custody of at least one child5% were currently pregnant

42% reported not having a high school degree or GED29% are currently in school64% of these youth are in high school









### **Locations Lived in the Past 2 Months**

2015 2017

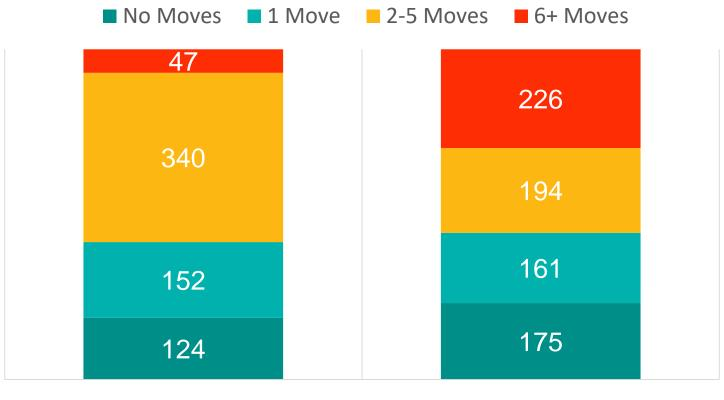




OU COUNTROS



### Number of Moves in the Past 2 Months



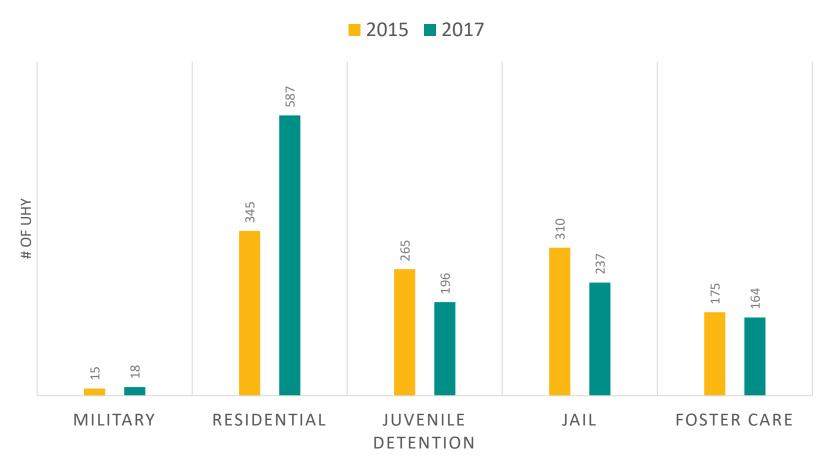
2015 2017



YOU COUNTARD



## **Institutional History**



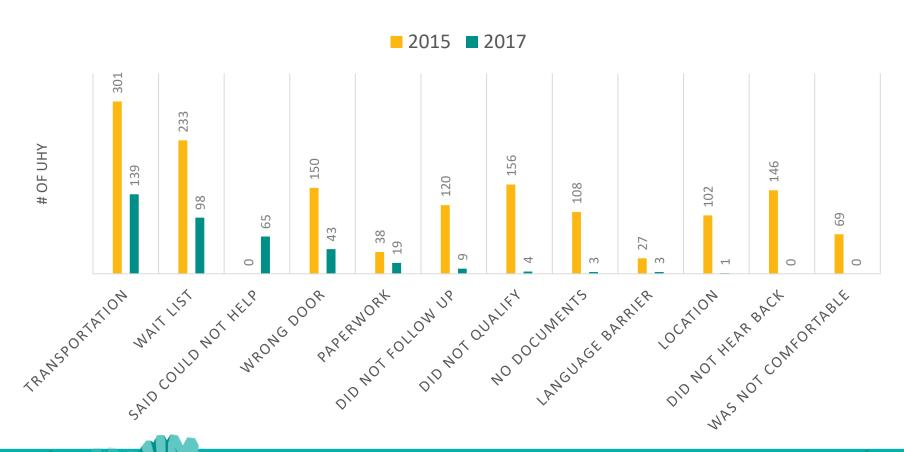


YOU COUNTARD



## **Reported Barriers to Help**

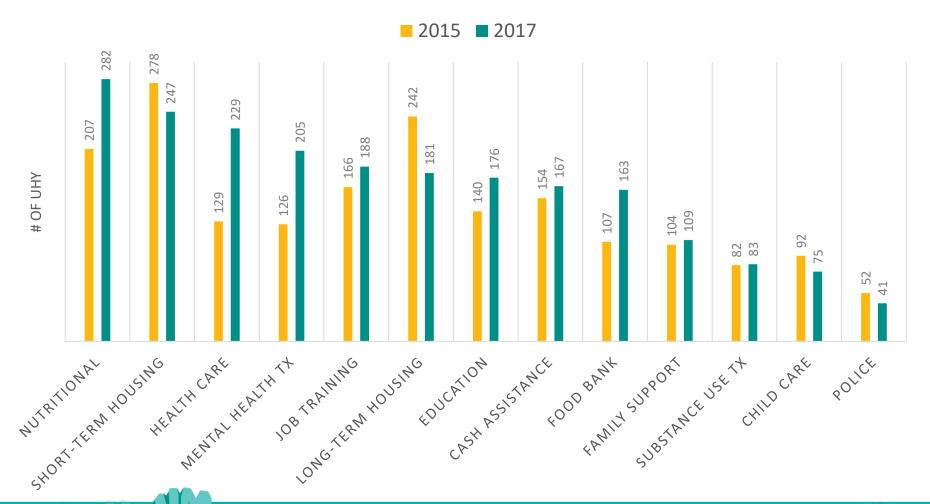
There was an overall reduction in reported barriers to receiving services







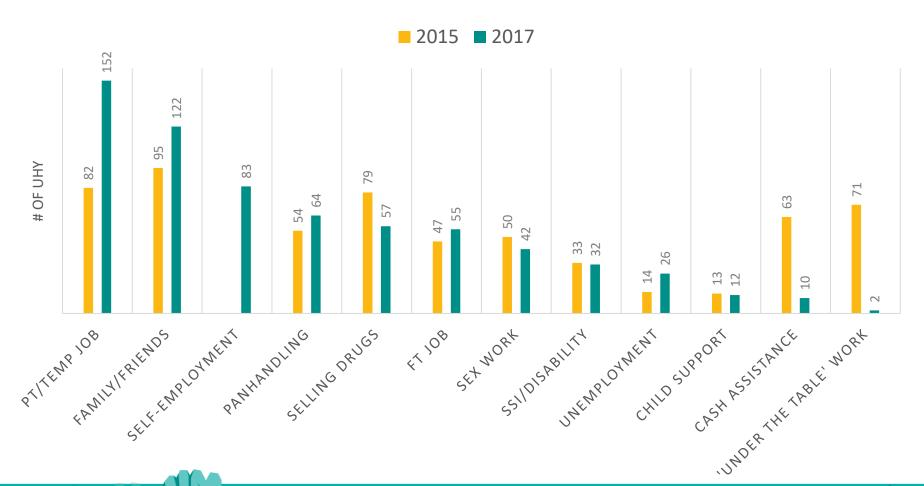
## **Services Sought**







### **Sources of Income**







### **Questions?**

#### **Amanda Miller**

Youth REACH MD Project Manager

amanda.miller@ssw.umaryland.edu

410-706-4712

**Stay Tuned – The Full 2017 Report is Coming Soon!** 

