

AGENDA

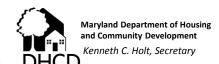
- I. Welcome
- **II.** New Business
 - I. 2019 Point-in-Time (PIT) Count
 - II. Statewide Homeless Services Outcome Data FY19
 - III. Discussion of 2019/2020 Meeting Topics
- III. Updates
- IV. Work Group Updates and Announcements
- V. Administrative Updates
- VI. Audience Questions/Announcements



2019 Point-in-Time (PIT) Count

Stuart Campbell

Director Office of Community Services Programs, DHCD



2019 Point in Time Count Results

6,561 Individuals Identified

- 9.47% Decrease Overall Compared to 2017 (7,247)
- Both Sheltered and Unsheltered Year



Take Aways


- Half of CoCs saw a decrease while half saw an increase
- Largest Decrease by CoC: 27.63%
- Largest Increase by CoC: 22.88%
- Chronic experienced 14.8% Decrease
- Veterans reduced by 8.58%
- More to come



Statewide Homeless Services Outcome Data FY2019

Steve Holt

Assistant Director Homelessness Solutions Program, DHCD



Homelessness Solutions Program (HSP) Data

 Consolidation of programs now allows us to collect information directly from the local HMIS

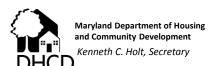
- Using data quality and performance measures to determine funding amounts



Homelessness Solutions Program (HSP) Data

- Performance measures and performance reports are available at:

http://hmisadmin.com/mshdw



Homelessness Solutions Program (HSP) Data

- Currently available data covers Quarter 1 Quarter 3 (July 1, 2018 March 31, 2019)
- 14,560 clients served in the first 9 months of HSP



OUTCOME DATA

Emergency Shelter

- 6,113 clients served
- Median LOS, stayers: 90 days
- Median LOS, leavers: 51 days
- 50% exits to permanent housing



Rapid Re-Housing

- 1,652 clients served
- Median LOS, stayers: 87 days
- Median LOS, leavers: 66 days
- 78% median exits to permanent housing

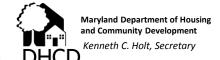


QUESTIONS?



Discussion of 2019/2020 Meeting Topics

ICH Chair Secretary Carol Beatty



Review of the 2019 Legislative Session

Lisa Klingenmaier
Catholic Charities



Permanent Supportive Housing Strategy And BWI Homeless Outreach Initiative

Heather Sheridan, Associate Director of Homelessness Initiatives, DHCD



PSH STRATEGY

- New development (LIHTC)
- Prioritization of existing units and vouchers
- System movement (HUD funded PSH)
- Project-Based Subsidy Private Landlords
- Converting existing transitional housing stock
- Other Programs targeted to special populations (811, New Futures, FUP)



BWI HOMELESS OUTREACH

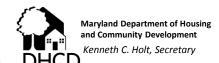
- More than 1,300 duplicated contacts
- Since June, 2018 approximately 47 people have been housed
- Since January 2019, approximately 8 new individuals a month
- Since January more than 10 have received employment
- January-April average 40 per night



Work Group Updates



Administrative Updates



Member Announcements

Audience Questions

